Date: 30.06.2022

# MOBIUS INVESTMENT TRUST PLC

Active Ownership in Emerging and Frontier Markets

# **Fund Details**

Launch Date: 1st October 2018 AIC Sector: **Emerging Markets Global** Annual Management Fee: 1.0% 1.5%\*\* Ongoing Charges: Year / Half Year: 30 November / 31 May Capital Structure: 108,960,000 Ord Shs Number of Holdings: 25 Total Net Assets (£m): 133.0 Market Capitalisation (£m): 126.9 Gearing (AIC basis): 0.0% Share Price (p): 116.50p Net Asset Value (p): 122.04p (Discount) / Premium: (4.5%)ISIN: GB00BFZ7R980 Sedol: BFZ7R98 LEE 21380033EKFQS15X1W22 J9AYNU.99999.SL.826 GIIN: Bloomberg: MMIT LN \*\* calculated at the financial year end, includes management fees and

# **Investment Strategy**

Mobius Investment Trust plc's objective is to deliver long-term absolute returns by investing in emerging and frontier market equities. The Fund manager aims to identify companies with resilient and innovative business models which are mispriced. The Fund follows an active investment style by partnering with portfolio companies. This is achieved by engaging with stakeholders to improve corporate governance and act as a catalyst for wider operational and financial improvements including a clear ESG pathway.

#### **Partners**



Mark Mobius



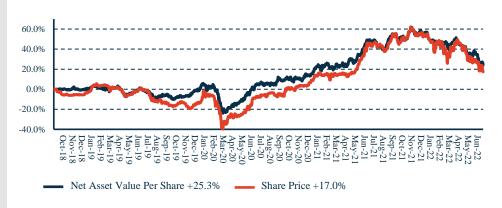
Carlos Hardenberg

#### **Contact**

Tel: +44 (0) 203 829 8500

Mail: trust@mobiuscapitalpartners.com Website: www.mobiusinvestmenttrust.com

## Performance since launch to 30 June 2022\*

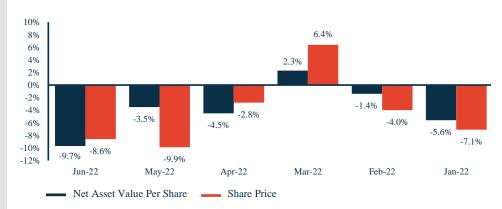


#### Accumulated Performance\*

	1 Month	YTD	1 Year	2 Years	3 Years	Since Launch
Net Asset Value	-9.7%	-20.8%	-16.2%	+26.1	+25.5	+25.3%
Share Price	-8.6%	-24.2%	-18.9%	+28.3	+17.2	+17.0%

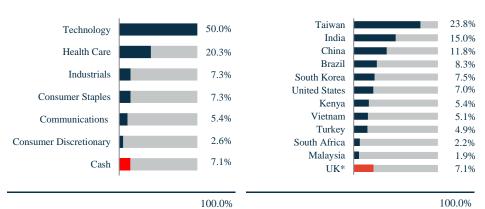
Source: Morningstar, Date: 30.06.2022

## Monthly Performance in GBP\*



#### Sector Breakdown

## Geographical Breakdown



\*includes uninvested cash Source: Frostrow Capital LLP, Date: 30.06.2022

<sup>\*</sup>Past performance cannot be relied on as a guide to future performance.



# Date: 30.06.2022

# MOBIUS INVESTMENT TRUST PLC

Active Ownership in Emerging and Frontier Markets

## **Investor Profile**

Mobius Investment Trust plc has no required minimum holding period and is designed for longterm investment (at least five years). MMIT invests in equities and it may therefore be subject to volatility. This requires an elevated risk tolerance.

## **Opportunities**

- Focus on dynamic small and mid-sized companies in many of the fastest growing economies in the world
- Fundamental bottom-up research process identifies resilient business models which are undervalued and mispriced
- Lower ESG standards in emerging and frontier markets offer a unique opportunity for active engagement approach
- + Create value by delivering a clear ESG pathway for our portfolio companies
- + Concentrated portfolio allows a customised engagement strategy for each company

#### **Risks**

- MMIT pursues an active management style.
  Its performance may therefore deviate considerably from that of a comparable market return
- Pronounced fluctuations in price are characteristic of emerging and frontier economies. Other characteristics include specific risks such as lower market transparency, regulatory hurdles, illiquidity of markets as well as political and social challenges
- Investments via Shanghai or Shenzhen Stock Connect are subject to additional risks, quota limitations, custody risk, clearing/settlement risk and counterparty risk
- Focusing intentionally on stocks in small and medium cap companies may entail additional risks (e.g. lower liquidity)

# **Top 10 Positions (% of Net Assets)**

1.	EC Healthcare	9.3
2.	Apollo Tubes	7.3
3.	EPAM Systems	7.0
4.	Persistent Systems	5.5
5.	Safaricom	5.4
6.	Vietnam Dairy Products	5.1
7.	TOTVS	4.5
8.	Sinbon Electronics	4.3
9.	LEENO Industrial	4.2
10.	eMemory Technology	3.9
Total		56.5%

Source: Frostrow Capital LLP, Date: 30.06.2022

#### Commentary

Throughout June, markets continued to suffer heavy losses in view of high inflation, monetary tightening, and worries over a looming recession. However, in many emerging markets inflation is expected to peak in the second half of the year, as central banks embarked much earlier on the tightening path.

MMIT's NAV and share price declined by 9.7% and 8.6% respectively in June. Over the period, MMIT traded at an average discount of 3.8%. This was largely driven by MMIT's Asian exposure. Markets there have been impacted by recession concerns and worries over renewed Covid-19 outbreaks in China as well as the ongoing uncertainties about the war in the Ukraine.

The best performing sectors such as energy, utilities or commodities are not represented in MCP's portfolio — while these could have been profitable short-term trades, MCP focuses on quality companies catering to strong and growing technology and consumer trends that will drive companies' earnings growth in the long term. MMIT recently added another high-conviction tech name in Taiwan — E Ink. The firm is the world's #1 manufacturer of e-paper with its unique electrophoretic ink technology, and benefits from clear pricing power and competitive leadership.

The strongest contributors to June performance were Turkish clothing retailer Mavi (+0.5%), Chinese health care firm Kangji (+0.4%), and Vietnamese dairy company Vinamilk (+0.2%). The main detractors were Taiwanese technology companies eMemory (-1.6%) and ZillTek (-1.2%), as well as Brazilian software firm TOTVS (-1.2%).

Please note that MCP will be holding an investor day for the Mobius Investment Trust on Monday, 19 September 2022 at 12pm (BST). This will be an in-person event in London with the option to join via Zoom. Please email Anna von Hahn at anna@mobiuscapitalpartners.com should you have any questions.

For updates from the investment manager, including videos and blogs, please visit the Mobius Capital Partners website: https://www.mobiuscapitalpartners.com.

Risk Warnings: This document is issued by Mobius Investment Trust plc for information purposes only and does not constitute an offer or invitation to purchase shares in the Company and has not been prepared in connection with any such offer or invitation. Nothing in this document should be construed as investment advice or a recommendation to buy or sell shares. Before investing in the Company, or any other investment product, you should satisfy yourself as to its suitability and the risks involved, and you may wish to consult a financial adviser. Any return you receive depends on future market performance and is uncertain. Past performance cannot be relied on as a guide to future performance. The Company does not seek any protection from future market performance, so you could lose some or all your investment. Shares of the Company are bought and sold on the London Stock Exchange (LSE). The price you pay or receive, like other listed shares, is determined by supply and demand and may be at a discount or premium to the underlying net asset value of the Company. Usually, at any given time, the price you pay for a share will be higher than the price you could sell it for. For further information on the principal risks the Company is exposed to please refer to the Company's Investor Disclosure Document available at www. mobiusinvestmenttrust.com. The Company can borrow to purchase investments, this could potentially magnify any losses or gains made by the Company.

Mobius Investment Trust plc has used all reasonable efforts to ensure the accuracy of the information contained in this document but makes no guarantee or representation as to the reliability, completeness or accuracy of such information.

Mobius Investment Trust plc is a public limited company whose shares are premium listed on the LSE and is registered with HMRC as an investment trust. The Company has a Redemption Facility through which shareholders will be entitled to request the redemption of all or part of their holding of Ordinary Shares on a periodic basis. The first Redemption point for the Ordinary Shares will be 30 November 2022 and each subsequent Redemption point shall fall on 30 November every third year thereafter.