MOBIUS INVESTMENT TRUST PLC

Active Ownership in Emerging and Frontier Markets

Fund Details

Launch Date: 1st October 2018 AIC Sector: **Emerging Markets Global** Annual Management Fee: 1.0% 1.5%** Ongoing Charges: Year / Half Year: 30 November / 31 May Capital Structure: 107,823,983 Ord Shs Number of Holdings: 24 Total Net Assets (£m): 143.6 Market Capitalisation (£m): 143.1 Gearing (AIC basis): 0.0% Share Price (p): 132.75p Net Asset Value (p): 133.20p (Discount) / Premium: (0.3%)ISIN: GB00BFZ7R980 Sedol: BFZ7R98 LEE 21380033EKFQS15X1W22 J9AYNU.99999.SL.826 GIIN: Bloomberg: MMIT LN

** calculated at the financial year end, includes management fees and

Investment Strategy

Mobius Investment Trust plc's objective is to deliver long-term absolute returns by investing in emerging and frontier market equities. The Fund manager aims to identify companies with resilient and innovative business models which are mispriced. The Fund follows an active investment style by partnering with portfolio companies. This is achieved by engaging with stakeholders to improve corporate governance and act as a catalyst for wider operational and financial improvements including a clear ESG pathway.

Partners



Mark Mobius



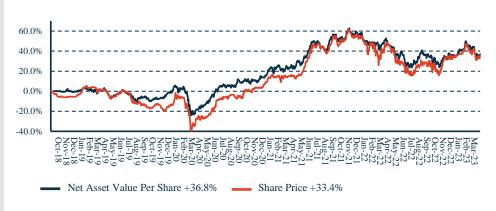
Carlos Hardenberg

Contact

Tel: +44 (0) 203 829 8500

Mail: trust@mobiuscapitalpartners.com Website: www.mobiusinvestmenttrust.com

Performance since launch to 31 March 2023*

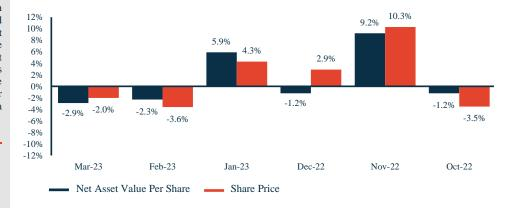


Accumulated Performance*

	1 Month	YTD	1 Year	2 Years	3 Years	Since Launch
Net Asset Value	-2.9%	+0.5%	-9.2%	+10.7%	+75.3%	+36.8%
Share Price	-2.0%	-1.5%	-8.8%	+16.5%	+103.8%	+33.4%

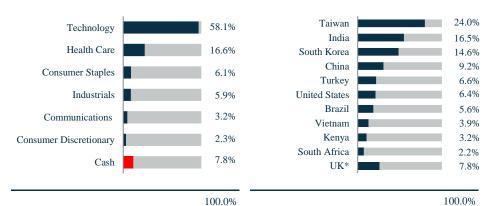
Source: Morningstar, Date: 31.03.2023

Monthly Performance in GBP*



Sector Breakdown

Geographical Breakdown



*includes uninvested cash Source: Frostrow Capital LLP, Date: 31.03.2023

*Past performance cannot be relied on as a guide to future performance.



Date: 31.03.2023

MOBIUS INVESTMENT TRUST PLC

Active Ownership in Emerging and Frontier Markets

Investor Profile

Mobius Investment Trust plc has no required minimum holding period and is designed for longterm investment (at least five years). MMIT invests in equities and it may therefore be subject to volatility. This requires an elevated risk tolerance.

Opportunities

- Focus on dynamic small and mid-sized companies in many of the fastest growing economies in the world
- Fundamental bottom-up research process identifies resilient business models which are undervalued and mispriced
- Lower ESG standards in emerging and frontier markets offer a unique opportunity for active engagement approach
- + Create value by delivering a clear ESG pathway for our portfolio companies
- + Concentrated portfolio allows a customised engagement strategy for each company

Risks

- MMIT pursues an active management style.
 Its performance may therefore deviate considerably from that of a comparable market return
- Pronounced fluctuations in price are characteristic of emerging and frontier economies. Other characteristics include specific risks such as lower market transparency, regulatory hurdles, illiquidity of markets as well as political and social challenges
- Investments via Shanghai or Shenzhen Stock Connect are subject to additional risks, quota limitations, custody risk, clearing/settlement risk and counterparty risk
- Focusing intentionally on stocks in small and medium cap companies may entail additional risks (e.g. lower liquidity)

Top 10 Positions (% of Net Assets)

eMemory Technology	3.9
Zilltek Technology	4.1
Sinbon Electronics	5.1
TOTVS	5.6
Classys	5.7
Apollo Tubes	5.9
EPAM Systems	6.4
Persistent Systems	6.5
LEENO Industrial	6.6
EC Healthcare	6.6
	LEENO Industrial Persistent Systems EPAM Systems Apollo Tubes Classys TOTVS Sinbon Electronics Zilltek Technology

Source: Frostrow Capital LLP, Date: 31.03.2023

Commentary

After a strong start into the year driven by China's reopening, the failure of three midsized US banks and the forced takeover of Credit Suisse by UBS saw stock markets slip in mid-March. EM banks remained relatively flat as the SVB saga unfolded, while US and European banking indices posted double-digit losses. The swift action taken by central banks calmed investors, as did incoming PCE (personal consumer expenditure) index data suggesting that US inflation was easing. This fuelled expectations that the hiking cycle was nearing its peak and markets rebounded towards the end of the month.

During the reporting period, MMIT's net asset value (NAV) and share priced declined by 2.9% and 2.0% respectively. Driven by strong investor interest, MMIT has been trading at an average premium of 0.2% during March, and the trust has been issuing shares on several occasions since the beginning of the year. The top contributors to March performance were Taiwanese technology company SINBON Electronics (+0.6%), Turkish software firm Logo Yazilim (+0.4%), and Korean health care equipment manufacturer Classys (+0.3%). The main detractor was Hong Kong-based EC Healthcare (-1.4%), followed by Safaricom (-1.0%) from Kenya and Korean semiconductor testing business LEENO Industrial (-0.6%).

MCP held a strategy update webinar in the first week of April. On the occasion, MCP's Founding Partner Carlos Hardenberg shared insights from the team's recent research trip to India. A recording and further updates from the investment manager, including videos and blogs are available on the Mobius Capital Partners website: https://www.mobiuscapitalpartners.com.

Risk Warnings: This document is issued by Mobius Investment Trust plc for information purposes only and does not constitute an offer or invitation to purchase shares in the Company and has not been prepared in connection with any such offer or invitation. Nothing in this document should be construed as investment advice or a recommendation to buy or sell shares. Before investing in the Company, or any other investment product, you should satisfy yourself as to its suitability and the risks involved, and you may wish to consult a financial adviser. Any return you receive depends on future market performance and is uncertain. Past performance cannot be relied on as a guide to future performance. The Company does not seek any protection from future market performance, so you could lose some or all your investment. Shares of the Company are bought and sold on the London Stock Exchange (LSE). The price you pay or receive, like other listed shares, is determined by supply and demand and may be at a discount or premium to the underlying net asset value of the Company. Usually, at any given time, the price you pay for a share will be higher than the price you could sell it for. For further information on the principal risks the Company is exposed to please refer to the Company's Investor Disclosure Document available at www. mobiusinvestmenttrust.com. The Company can borrow to purchase investments, this could potentially magnify any losses or gains made by the Company.

Mobius Investment Trust plc has used all reasonable efforts to ensure the accuracy of the information contained in this document but makes no guarantee or representation as to the reliability, completeness or accuracy of such information.

Mobius Investment Trust plc is a public limited company whose shares are premium listed on the LSE and is registered with HMRC as an investment trust. The Company has a Redemption Facility through which shareholders will be entitled to request the redemption of all or part of their holding of Ordinary Shares on a periodic basis. The first Redemption point for the Ordinary Shares was on 30 November 2022 and each subsequent Redemption point shall fall on 30 November every third year thereafter.