

Two roads diverged in a wood, and I—
I took the one less traveled by,
And that has made all the difference.
Robert Frost, Poet

26 July 2021

Dear fellow MMIT shareholder,

Six months into 2021, we are still not "out of the woods". Covid-19 continues to dominate the headlines. Progress on vaccinations varies between the developed world and emerging markets but also between developing countries. Variants and vaccinations race against each other. And while investors worry about the alpha and beta performance of their portfolios, the world watches the alpha, beta, gamma and delta variants spreading around the globe.

However, there are also clear signs that a recovery is on the way in many emerging markets as even laggards like Brazil have finally returned to growth. The IMF has forecasted a strong year for emerging markets in general, and Asia in particular, with GDP growth estimated at 8.6% in 2021¹. And, while we have seen growth in China slowing down during Q2, it still remains at robust levels. Asian equities account for about 70% of the Mobius Investment Trust's portfolio. In the US, GDP growth stood at 6.4% in Q1 and S&P 500 earnings are currently projected to increase 36.5% in 2021². In line with the economic recovery, global trade increased by about 10% year-over-year, driven to a large degree by exports from East Asian countries. This trend is set to continue. UNCTAD projects global trade to grow by 16% in 2021³. Furthermore, consumer confidence has been growing over the last six months, while household saving rates have reached their highest level this century in some countries, according to the OECD⁴. Credit rating agency Moody's estimates consumers are sitting on an extra US\$5.4 trillion.

Consumer Confidence and Trade Levels Are Rising



Since the start of the pandemic, consumers have accumulated an extra US\$5.4tn of savings

Chart 1, Sources: OECD, WTO, Moody's



No doubt uncertainties remain, as the emergence of rapidly spreading Covid-19 variants has shown. However, the combination of pent-up demand, excess savings and unprecedented stimulus action by governments bodes well for a continued global recovery and for export-oriented emerging markets.

We previously emphasised our belief that companies with strong fundamentals, improving ESG+C® factors, innovative business models and strong management teams will be better equipped to weather crises and come out stronger. Our portfolio has displayed strong resilience throughout the pandemic and to renewed local challenges.

The Mobius Investment Trust (MMIT) has continued to outperform in Q2 with the net ssset value (NAV) and share price appreciating by 21.1% and 26% respectively. MMIT is leading the peer group by a wide margin over the last three months in terms of NAV and share price performance. This significant outperformance was driven by stock selection based on a clearly differentiated strategy that focuses on fundamentals, a concentrated portfolio, a high active share of over 96%, engagement and regular interaction with all companies.

During Q2, EM investors were faced with a number of macro challenges, linked to inflation fears and new Covid-19 outbreaks in some emerging markets. The two largest exposures in our portfolio – India and Taiwan – saw a surge in Covid-19 cases during the period. This led to the Taiwanese market plummeting in mid-May as fears of renewed restrictions rose. We consider the extreme market movements in Taiwan in Q2 an overreaction. The country has a stable currency, a large current account surplus and no external borrowings. This is supplemented by a set of highly innovative and market-leading companies across a range of sectors (see section *Taiwan: A Land of Opportunities* below). Accordingly, the local TAIEX index has seen a continuous recovery from the drawdown we witnessed in mid-May. Our Taiwanese holdings contributed 5.4% to performance during Q2.

Why We Remain Bullish on India

MCP has stayed in a close dialogue with all Indian holdings to monitor the situation

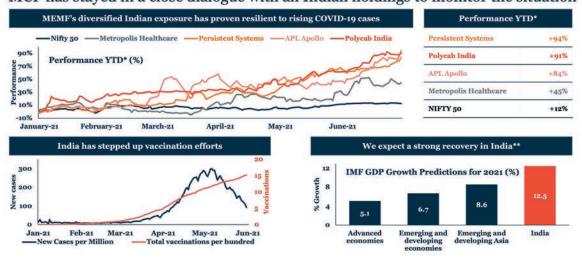


Chart 2, Sources: Bloomberg, IMF World Economic Outlook, Our World in Data (University of Oxford) *Until 30.06.2021, **Real GDP, annual percent change, Performance shown in % (rebased on 31.12.2020)



The Indian stock market saw volatility continue during the first half of Q2 in view of the rapid surge in Covid-19 cases and mortalities. The crisis reached a sad milestone in May with the official death toll passing 300,000. We are, however, seeing signs that the situation is improving. Our Indian holdings are a good example of the resilience the portfolio has shown throughout the pandemic and in view of local challenges. From a bottom-up perspective, we have identified highly competitive business models with strong moats. All of our Indian holdings have outperformed the local market significantly YTD and have proven very robust in the current crisis. They are local brand leaders in areas such as infrastructure, health care and software. During Q2, the Indian holdings contributed 8.2% to performance.

A big jump to 5% in US inflation in May (up from 4.2% in April) – the highest rate since 2008 – unnerved investors who worried the Fed might raise interest rates and reduce their bond purchasing program sooner than previously thought. Fed meetings were carefully watched by market participants. While higher interest rates would impact emerging markets, in our view, the Fed is unlikely to move rates in the short term, while a potential rise in the future is already being priced in. Furthermore, the Fed has signalled longer lead times for any change, to avoid another taper tantrum. We believe a strong US economy and a relatively weak USD will benefit trade and export-oriented emerging markets.

Accordingly, we remain bullish about emerging markets, which have the potential, particularly in Asia, to enter a period of outperformance after years of lagging behind. In our opinion, this is especially true for small- and mid-cap companies in EM, where the valuation discount remains compelling. These companies continue to trade at lower multiples, are less covered by analysts and largely remain undiscovered by the wider market. At the same time, many of these companies are innovative, disruptive and agile. They often focus on profitable niches and have created strong brands in their particular areas. Furthermore, they are often led by the founding families who have an entrepreneurial mindset and think long term. These companies might be small today, but they have the potential to become the leaders of tomorrow.

Performance

The net asset value (NAV) and share price of Mobius Investment Trust increased by 21.1% and 26% respectively in Q2 2021, leading the peer group⁵ by a wide margin in terms of NAV and share price perfomance over the last three months. Driven by strong investor interest, the discount continued to narrow closing at -1.4% at the end of the month. During the period MMIT entered the FTSE All-Share Index.

"MMIT is leading the Peer Group by a wide margin in terms of NAV and share price performance over the last three months."

In Q2, yet again, stock selection was an important driver of performance across geographies. The top contributor was Taiwan-based IC design house eMemory Technology (+4.6%), followed by Indian software business Persistent Systems (+4.2%). Both technology companies benefitted from increasingly digitalised processes and the arising demand for their software and cybersecurity solutions. EC Healthcare - a Hong Kong-based provider of non-hospital medical services - which is rapidly expanding to mainland China upon strong brand recognition and proven quality of services, was the third largest contributor with +3.0%. The largest performance detractor was Turkish software company Logo Yazilim (-0.6%). The second largest detractor was Vietnamese dairy producer Vinamilk (-0.3%), followed by Taiwanese foundry WIN Semiconductors (-0.1%).



MMIT – Performance since Inception



Chart 3, Sources: Bloomberg; *Inception Date 01.10.2018

Investment Update

As of 30 June 2021, MMIT had invested 94.9% of capital, with 29 holdings across 12 countries.

MMIT's Top Ten Holdings

Top 10 Holdings (%):	Country	(%) of MMIT portfolio 9.7		
Persistent Systems	India			
eMemory Technology	Taiwan	9.6		
Apollo Tubes	India	8.7		
Polycab India	India	6.8 5.2 4.6		
Yum China	China			
LEENO Industrial	South Korea			
EC Healthcare	China	4.6		
Safaricom	Kenya	4.1		
Fleury	Brazil	4.0		
TOTVS	Brazil	3.9		
Total		61.2		



In early May this year, we added Zilltek Technology Corp to our portfolio — an analog and mixed signals IC design house in Taiwan. Its products are used in PCs, wearable devices and TV applications. Zilltek is the market leader in the notebook digital microphone segment with an estimated market share of 40%. The company provides the highest product specifications in the whole industry, allowing for a solid customer base in the automotive, smart home and wearables segment. Zilltek's activities in the headphone and headset segment will be accelerated by active noise cancellation and true wireless stereo being widely adapted. Both technologies require highest signal-to-noise ratios, in which Zilltek is one of the leaders. The company has the potential to gain market share in a US\$~7 billion market which is expected to grow to over US\$11 billion by 2025.

Engagement

During Q2, the investment team was finally able to resume travel and visit some of our companies in person again. This included trip to Turkey and Egypt, where we met with the management of our holdings to discuss progress on engagement, as well as challenges the companies were facing due to local events. However, most meetings were still conducted remotely, and we have seen some positive outcomes from our engagement with management teams during the period.

These included progress on a US listing for Lojas Americanas/B2W, and the announcement of the first female CEO in the company's history by Fleury, who also introduced a new ESG board committee to ensure commitment to their revised ESG strategy. WIN Semiconductors, Polycab and YDUQS started reporting their contribution to the UN SDGs during Q2. Yum China committed to the Science Based Targets Initiative to reinforce climate actions efforts, while Kangji Medical's environmental protection test results met international emission standards.

During the period, companies in MMIT's portfolio completed the corporate culture survey that – along with stakeholder interviews and external rating providers such as Glassdoor – will help us to further customise the engagement for each company within this area. The portfolio's Glassdoor rating increased by 0.13 points since the last quarter to 3.73. There is strong evidence that integrating corporate culture into the investment process will lead to greater outperformance. Since January, we have been reporting on a quarterly basis on the progress MMIT's portfolio is making along environmental, social, governance and corporate culture factors. Please visit www.mobiusinvestmenttrust.com to view the latest ESG+C® Factsheet covering Q2 2021.

Taiwan: A Land of Opportunities

Taiwan has long been an interesting market for us. Back in 1986, our founding partner Mark Mobius was President of the Mega International Investment Trust, the first fund management company in Taiwan. He and his team launched the first Taiwanese fund listed on the New York Stock Exchange: the ROC Taiwan Fund. Much has changed in the years since then. The Taiwan Stock Exchange Index, which first reached 1,000 points in 1986, grew to above 17,500 points as of June 2021. In this commentary, we would like to provide an insight into why we believe the country remains highly attractive for investors.

Some Background Information on Taiwan

Taiwan is located in Southeast Asia, off the south-eastern coast of China. It has a population of over 23 million. Taiwan's GDP per capita reached US\$25,909 in 2019, which is similar to that of Sweden and Denmark and higher than that of Japan and South Korea when compared on a purchasing power parity basis⁶. Taiwan ranks close to Switzerland and Poland in terms of nominal GDP. By sector, services accounted for over 61% of GDP in 2020, while industry,



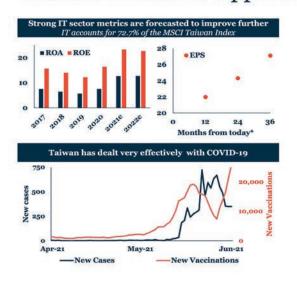
i.e., manufacturing, electricity and gas supply, and construction account for over 36% of GDP. Agriculture makes a small percentage of GDP at only 1.7%.


Taiwan has a high level of industrialisation, a 12-year compulsory education system and 124 universities that supply talent, as well as close cultural and economic ties, across the strait with China. Of its population of 23 million, 5 million hold post-secondary degrees and an estimated 1.3 million hold graduate degrees.

Taiwan's Proximity to the World's Second Largest Consumer Market

Mainland China offers a large market volume and has dependency on Taiwanese exports – it is the largest trade partner of Taiwan for both imports and exports. Semiconductors are a top-five import and export for mainland China, though its exports are primarily low-end chips while its imports are high-end chips for the assembly of smartphones, telecom equipmenta – n – d consumer electronics. The close geographical and cultural proximity to consumers supports product innovation and economies of scale for Taiwanese businesses. The easy access to talent, infrastructure and the relatively cheap labour force and supply in mainland China also allows Taiwan to continuously focus on R&D of higher value-added products to maintain a high position in the value chain. China is the island's number one destination for foreign direct investment. In August 2012, the Taiwan Central Bank signed a memorandum of understanding (MOU) on cross-Strait currency settlement with its Chinese counterpart. The MOU allows for the direct settlement of Chinese renminbi (RMB) and the New Taiwan dollar across the Strait, which has helped Taiwan develop into a local RMB hub.

Taiwan: A Land Of Opportunities





Company	Held since	Share Price Performance		
eMemory Technology	Q4 2018	+478%		
SINBON Electronics	Q3 2020	+62%		
Win Semiconductors	Q4 2020	+34%		
Parade Technologies	Q4 2020	+26%		
Elite Material	Q1 2021	+33%		
Zilltek Technology	Q2 2021	+9%		

Chart 4, Sources: Bloomberg, Mobius Capital Partners, IMF, Reuters, University of Oxford; ROA, ROE and EPS forecasts are for the MSCI Taiwan Information Technology Index as of 31.05.2021; *Figures in US\$, as of 30.06.2021

The Taiwan Stock Exchange

There are currently 926 companies listed on the Taiwan Stock Exchange (TWSE), 101 of which have primary sectors in semiconductors or semiconductor equipment, and over 300 are in the electronic components, technology and industrial machinery and equipment sectors. The Taiwan Capitalization Weighted Stock Index (TAIEX), which includes all companies traded



on the TWSE, serves as an appropriate proxy for Taiwanese stocks. The index posted a 47.5% 12-month return as of June 2021. As of FY 2020, its P/E ratio was 19x, the gross margin was 16% and ROE was 11%. As of the end of June 2021, the index traded at a P/E of 18x. As of the end of May 2021, Taiwan has a weighting of 13.87% in the MSCI Emerging Markets Index, the second highest weighting by country following China with 37.59%.

Taiwan's Resilience During the Covid-19 Pandemic

In 2020, while global GDP posted negative year-over-year growth at -3.27%, Taiwan posted growth of 3.11%, which ranked as one of the highest globally. This momentum carried on into the first quarter of 2021, with GDP growth of 8.2% YoY. Taiwan's GDP is expected to expand 5.46% this year⁷, up from a forecast made in February for 4.64%, which would be its fastest since 2010's 10.25%. The unemployment rate dropped to 3.64% as of April 2021 from 4.03% in April 2020. In response to Covid-19 disruptions, a support scheme of NT\$300 billion (US\$11 billion) was made available last year. Another NT\$100 billion (US\$3.6 billion) loan was announced in May 2021 to help companies cope with the recent spike in infection numbers and tightened lockdown measures. With the latest rate decision, the discount rate remained at a historical low of 1.125%.

S&P Global Ratings raised Taiwan's long-term foreign and local currency issuer credit ratings to AA from AA-, stating their positive outlook reflected expectations that Taiwan's economy would maintain good growth over the medium term. The resilience of the Taiwanese economy during the Covid-19 pandemic has been supported by strong industrial manufacturing, particularly with the exporting of electronics, machinery and petrochemicals. Taiwan's export orders are a leading indicator of demand for high-tech gadgets and Asia's exports, and typically lead actual exports by two to three months. Export orders were up 33% YoY in March 2021 and jumped to 43% YoY to almost US\$55 billion in April, boosted by the surging demand for laptops, tablets and other equipment to support the work- and study-from-home trend. In previous years, Taiwan has run a surplus with many economies, including China and the US, and its foreign reserves are the world's fifth largest as of May 2021 behind those of China, Japan, Switzerland and India.

Taiwan: Historical & Forecast Macroeconomic Data

	2014	2015	2016	2017	2018	2019	2020	2021 e	2022 e
Real GDP (YoY%)	4.7	1.5	2.2	3.3	2.8	3.0	3.1	5.5	3.0
СРІ (УоУ%)	1.2	-0.3	1.4	0.6	1.4	0.6	-0.2	1.5	1.4
Unemployment (%)	4.0	3.8	3.9	3.8	3.7		3.9	3.7	3.6

Chart 5, Sources: Bloomberg, as of 30.06.2021



Taiwan's Leading Role in Semiconductors

Semiconductors are a choke point in the global shift to independence, and Taiwan plays a dominating role in the manufacturing and the assembly, packaging and testing stages within the semiconductor supply chain. Taiwan benefitted from the increase in prices of microchips amid a worldwide shortage that is hurting industries from automobiles to consumer electronics.

"Taiwan semiconductor industry revenue as a whole totalled NT\$904.7 billion (US\$30.6 billion) in Q1 2021 (up 25.0% year-on-year)."

A TSIA (Taiwan Semiconductor Industry Association) survey showed that the Q1 2021 Taiwan semiconductor industry revenue as a whole totalled NT\$904.7 billion (US\$30.6 billion) (2.6% growth on-quarter and up 25.0% on-year). Taiwan's manufacturers, such as the world's largest chipmaker TSMC, are a key part of the global supply chain for technology giants such as Apple.

SMEs: Taiwan's Growth Powerhouse

Small- to medium-sized enterprises (SMEs) are the backbone of the Taiwanese economy and a powerhouse for growth. According to a 2020 annual white paper released by the Taiwanese Ministry of Economic Affairs' Small and Medium Enterprise Administration, the number of SMEs increased to 1.49 million in 2019, up 1.72% YoY, accounting for 97.65% of all Taiwanese businesses. SMEs accounted for 34.83% of Taiwan's total domestic sales and 13.42% of total exports. Roughly 15% of SMEs lie in the industrial sector. Approximately 9 million Taiwanese employees worked at SMEs last year, making up almost 79% of the nation's total workforce. SMEs generated NT\$12.71 trillion overall sales last year, up 0.7% YoY, representing 30% of all business revenue. The Taiwanese government recognised its current leading position in the industrial and electronics sectors and has continuously demonstrated initiatives to improve the knowledge and capacity of enterprises at each stage of development.

The DIGI+ Strategy and the 5+2 Innovative Industries Plan, planned from 2017 to 2025, focus on infrastructure, innovation, talent acquisition, regulation, industry, globalisation, incubation, governance and 'smart cities' to create a supporting environment for technology start-ups and technical innovation in traditional industries. Associated low-interest entrepreneurship loans and interest subsidies are also in place. SMEs under the 5+2 Innovative Industries Plan, operating in sectors such as biomedical, green energy, smart machinery, defence technology, agricultural modernisation and the circular economy, are offered credit guarantees of up to 90% by the Taiwan SME Credit Guarantee Fund (SMEG) under the Preferential Guarantee Measures for Innovative Industries for Asia's 'Silicon Valley' scheme.

Pushing Sustainability Standards

Simultaneously, improvement in corporate environment, social and governance (ESG) practices could continue to help Taiwanese companies retain a long-term competitive edge. According to Bloomberg ESG scores, Taiwan is rated as number one for ESG disclosure in Asia, highlighting that governance and sustainability issues were embedded on the management level into business models and corporate plans. Furthermore, complex global supply chains necessitate that Taiwan remains on top of global sustainability standards to meet the needs of suppliers and customers globally.

Geopolitical Risks

The China-Taiwan relationship has historically been tense, as China does not accept the legitimacy of Taiwan's declaration of independence as a result of the Chinese Civil War (1927–



1949), despite a significant increase in communication and collaboration in recent decades. Geopolitical risks associated with mainland China have risen in recent years as China-US tensions further intensified, posing threats to the stability of the Taiwanese economy as its trade dependency on China remains high.

Investing in Taiwan: Two High-Conviction Ideas from MEMF's Portfolio

WIN Semiconductors has established itself as a leading global producer of compound semiconductors. Compound semiconductors are different from regular silicon semiconductors in that they are made of two or more elements. Compound semiconductors have high heat-and frequency-resistance and thereby are of critical importance in applications such as mobile telecommunication (5G), wi-fi technology, satellite technology and data centres. WIN Semiconductors was founded in October 1999 and has become the first pure-play 6-inch GaAs (gallium arsenide) foundry in the world. The demand for their products is expected to grow steadily, and the WIN Semiconductors continues to invest in its manufacturing capabilities. We added the company to MMIT's portfolio in Q4 2020. Since then, the share price has risen by 34% (US\$).

eMemory Technology offers industry leading comprehensive platforms for Logic NVM (non-volatile memory) silicon IPs, including hardware security IPs. The company successfully established itself as a leading developer of highly innovative technology with a very successful research and development track record. One of the key areas of focus for eMemory is the development of authentication and encryption technology for global semiconductor clients. For example, eMemory is a leading supplier of IC design to Taiwan Semiconductor Manufacturing Company (TSMC), the largest semiconductor foundry in the world. We added eMemory to MMIT's portfolio in Q4 2018. Since then, the share price (US\$) has quadrupled.

These are just two examples of the type of innovative and disruptive companies with outstanding management teams that we find in Taiwan. Both of these companies benefit from a highly motivated and world-class workforce, supported by a corporate culture which rewards innovation. Our bottom-up stock selection has made the country the second largest exposure in MMIT's portfolio with 17%. And we continue to see great potential in the country and its entrepreneurial ecosystem, high-growth, agile and ground-breaking companies.

On behalf of the entire team, we would like to thank our shareholders for your continued support. We would like to take the opportunity to invite you to join us for MMIT's virtual investor day, which will take place on Thursday 30 September 2021, between 11 am and 1 pm (BST). This will mark the week when MMIT will reach its three-year track record. An official invitation with more detail will follow in due course.

In the meantime, please reach out should you have any questions or suggestions. You can contact Anna von Hahn at anna@mobiuscapitalpartners.com.

Best wishes,

The Mobius Capital Partners Team



Endnotes

- 1. IMF World Economic Outlook, April 2021 https://www.imf.org/en/Publications/WEO/Issues/2021/03/23/world-economic-outlook-april-2021
- 2. https://www.reuters.com/business/investors-eye-high-mark-us-profit-growth-inflation-fears-deepen-2021-06-21/
- 3. https://unctad.org/system/files/official-document/ditcinf2021d2_en.pdf
- 4. https://data.oecd.org/hha/household-savings-forecast.htm#indicator-chart
- 5. Peer group consists of: Templeton Emerging Markets Investment Trust, JPMorgan Global Emerging Markets Income Trust, JPMorgan Emerging Markets Investment Trust, Genesis Emerging Markets Fund, BlackRock Frontiers Investment Trust, Fundsmith Emerging Equities Trust, Mobius Investment Trust and Jupiter Emerging & Frontier Income Trust
- 6. https://www.taiwan.gov.tw/content_7.php
- 7. The forecast was made by the Directorate General of Budget, Accounting and Statistics in early June 2021

IMPORTANT NOTICE

This Manager's Report is not intended to provide the basis for any decision in respect of the Company. An investment decision must be made solely on the basis of the prospectus issued by Mobius Investment Trust PLC (the "Company"). This Manager's Report has been prepared solely to provide a basis for potential investors to consider whether to pursue an acquisition of shares. No information in this document should be construed as providing financial, investment or other professional advice.

No reliance may be placed, for any purposes whatsoever, on the information contained in this Manager's Report or on its completeness and this Manager's Report should not be considered a recommendation by the Company or Mobius Capital Partners LLP ("Mobius"). No representation or warranty, express or implied, is given by or on behalf of the Company, Mobius or Jefferies, or any of their respective directors, partners, officers, employees, advisers or any other persons as to the accuracy, fairness or sufficiency of the information or opinions contained in this Manager's Report. Save in the case of fraud, no liability is accepted for any errors, omissions or inaccuracies in such information or opinions.

This Manager's Report includes forward-looking statements. These forward-looking statements include all matters that are not historical facts, statements regarding the Company's intentions, beliefs or current expectations concerning, among other things, the Company's results of operations, financial condition, prospects, strategies and the industry in which the Company will operate. By their nature, forward-looking statements involve risks and uncertainties. You are cautioned that forward-looking statements are not guarantees of future performance and that the Company's actual results of operations, financial condition and the development of the industry in which the Company operates may differ materially from those made in or suggested by the forward-looking statements contained in this Manager's Report. Past performance is not a guide to future performance.

This Manager's Report is being made on the basis that the recipients keep confidential any information contained herein or otherwise made available, whether orally or in writing, in connection with the Company. This Manager's Report must not be copied, reproduced, published, distributed, disclosed or passed to any other person at any time without the prior written consent of Mobius. By accepting this Manager's Report you will be taken to have represented, warranted and undertaken that: (i) you have read and agree to comply with the contents of this notice; and (ii) you will treat and safeguard as strictly private and confidential all the information contained herein and take all reasonable steps to preserve such confidentiality. This Manager's Report is directed only at: (i) persons having professional experience in matters relating to investments, i.e. investment professionals within the meaning of Article 19(5) of the Financial Services and Markets Act 2000 (Financial Promotion) Order 2005, as amended (the "FPO"); (ii) high net-worth companies, unincorporated associations and other



bodies within the meaning of Article 49 of the FPO; or (iii) persons to whom it is otherwise lawful to make the Manager's Report. The investment or investment activity to which this Manager's Report relates is available only to such persons and will be engaged in only with such persons. Persons who fall outside categories (i) and (ii) above must check that they fall within category (iii). If they do not, they may not attend this Manager's Report. Any person who does not fall within categories (i) to (iii) above may not rely on or act upon the matters communicated at this Manager's Report. Any person falling outside categories (i) to (iii) who has received any document forming part of this report must return it immediately. The shares have not been and will not be registered under the United States Securities Act of 1933 (as amended) (the "Securities Act") or with any securities regulatory authority of any state or other jurisdiction of the United States, and may not be offered or sold within the United States or to, or for the account or benefit of, US Persons (as defined in Regulation S under the Securities Act). In addition, the Company has not been and will not be registered under the US Investment Company Act of 1940, as amended, and the recipient of this Manager's Report will not be entitled to the benefits of that Act. This Manager's Report should not be distributed into the United States or to US Persons.

This Manager's Report does not constitute an offer to sell, or the solicitation of an offer to acquire or subscribe for, shares in any jurisdiction where such offer or solicitation is unlawful or would impose any unfulfilled registration, qualification, publication or approval requirements on the Company, Mobius or Jefferies. The offer and sale of shares has not been and will not be registered under the applicable securities laws of Australia, Canada or Japan. Subject to certain exemptions, the shares may not be offered to or sold within Australia, Canada or Japan or to any national, resident or citizen of Australia, Canada or Japan.