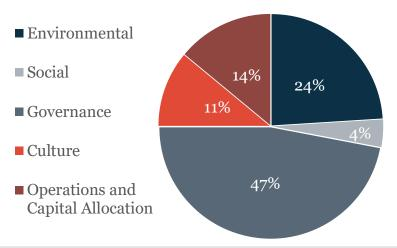
Mobius INVESTMENT TRUST



Integrating environmental, social, and governance (ESG) factors into the investment process has become common over the years, but a crucial and missing component within this is corporate culture. Whilst there is strong evidence showing that ESG leaders outperform their peers, we believe that companies with strong corporate cultures provide an additional driver of outperformance in the long term. This factsheet captures the state of the Mobius Investment Trust's portfolio at the end of Q1 2022 across four dimensions: 1. environmental, 2. social, 3. governance, and 4. culture.

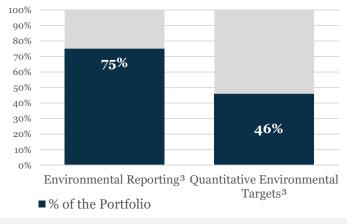
Engagement Breakdown¹



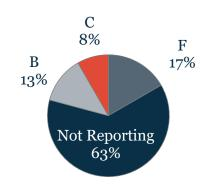
Portfolio Highlights

In Q1 2022, we continued to actively engage with our portfolio companies through the use of video conferencing. The Portfolio Highlights section below displays some of the progress observed during the quarter.

Environmental²



Carbon Disclosure Project Portfolio Company Scores⁴



Portfolio Highlights

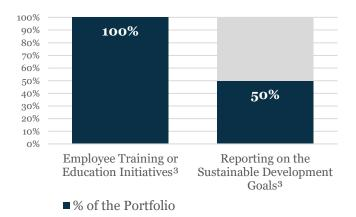
- LEENO Industrial became part of the CDP project and received a CDP score for the first time
- EC Healthcare reported a reduction in electricity and water consumption in their 2022 ESG report.

Mobius INVESTMENT TRUST



Q1 2022 ESG+C® Factsheet

Social²



Top 3 reported Sustainable Development Goals (SDG)⁵







Contribution

SDG Goals

8

4 Quality Education

Decent Work & Economic Growth 10 out of 13

9 Industry, Innovation and Infrastructure

10 041 01 1

11 out of 13

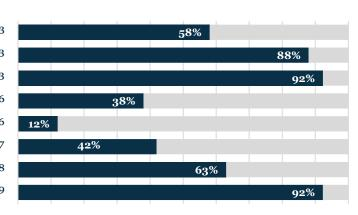
9 out of 13

Portfolio Highlights

Kangji Medical received the Hangzhou Municipal Government Quality Award for its
excellent performance management and significant economic and social benefits in
production, engineering construction, service provision, and environmental protection.

Governance²

GRI Compliant Reporting³
Report on Sustainability³
Audited by Big 4 Auditor³
% of Board Independence⁶
% of Females on the Board⁶
Founder-/Family-owned Companies⁷
Blockinvestor⁸
Dedicated Investor Relations Professional⁹



■ % of the Portfolio

0% 10% 20% 30% 40% 50% 60% 70% 80% 90% 100%

Portfolio Highlights

- Mavi has published its first ever sustainability report in Q1 2022.
- ZillTek improved its IR activities by hosting an earnings call and publishing a translated English earnings call transcript for the first time.

Mobius INVESTMENT TRUST



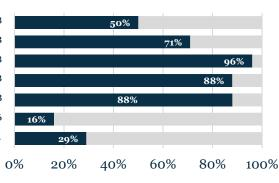
Q1 2022 ESG+C® Factsheet

Culture²





Whistleblower Policy³
Anti-Corruption Policy³
Ethics Code/Code of Conduct³
Non-financial Employee Benefits³
Share Option Scheme³
% of Female C-Level Executives⁶
Dedicated Sustainability Professional¹¹



■% of the Portfolio

Portfolio Highlights

- The overall portfolio score improved from 3.6 to 3.8 from Q4 2021 to Q1 2022. Six portfolio companies were able to improve their Glassdoor score.
- Safaricom was ranked the best company to work for in Kenya in the LinkedIn 2022 Top Companies Ranking.

Top 10 Mobius Investment Trust Portfolio Companies*

	Company Name	Country	Industry	(%) of Portfolio	Market Cap (GBP m)
1	EC Healthcare	China	Health Care	6.6%	955
2	Apollo Tubes	India	Industrials	6.3%	2,295
3	Persistent Systems	India	Technology	6.2%	3,651
4	TOTVS	Brazil	Technology	5.9%	3,612
5	eMemory Technology	Taiwan	Technology	5.6%	3,744
6	LEENO Industrial	South Korea	Technology	4.9%	1,763
7	Vietnam Dairy Products	Vietnam	Consumer Staples	4.5%	5,635
8	Clicks Group	South Africa	Consumer Staples	4.3%	3,921
9	Safaricom	Kenya	Communications	4.2%	9,047
10	Zilltek	Taiwan	Technology	4.2%	460

52.7%



Footnotes:

- 1. The engagement breakdown is for Q1 2022 and is based on 138 engagements in the fields of environment, social, governance, culture and operations and capital allocation issues.
- 2. As part of the ESG+C[®] assessment, four different dimensions are assessed: environmental: entails factors like climate change, natural resources, pollution & waste as well as environmental opportunities; social: refers to factors such as human capital, product liability and social opportunities; governance: refers to the reporting methods, the ownership structure as well as checks and balances; culture: contains factors like the degree of freedom, equality, recruitment, innovation and remuneration.
- 3. Portfolio companies are assessed on a binary basis whether they do or do not comply with the assessed metric. The number of companies complying with the metric is expressed as a percentage of the portfolio.
- 4. External CDP Score: The Carbon Disclosure Project increases environmental transparency and accountability of companies and enables progress tracking. The scoring ranges from A, A- to B, B- to C, C- to D, D- and F.
- 5. Sustainable Development Goals: Out of the 15 portfolio companies reporting on the united nations sustainable development goals, the top 3 goals are selected.
- 6. The determined company percentages are weighted according to their weight in the portfolio. The weighted average is reported as a percentage of the portfolio.
- 7. Founder-/Family-owned Companies: Reports the percentage of portfolio companies with the family or founder holding 5% or more.
- 8. Blockinvestor: Refers to an individual or organization owning a substantial amount of the company's shares. The hurdle rate is set at 15%.
- 9. Dedicated Investor Relations Professional: Reports companies as a percentage of the portfolio having appointed an employee responsible for investor relations.
- 10. External Glassdoor Score: Glassdoor is one of the world's largest job and recruiting sites providing scores for companies ranging from 0 to 5. The Portfolio score is the average of 22 available scores among the portfolio.
- 11. Dedicated Sustainability Professional: Reports companies as a percentage of the portfolio having a dedicated employee in charge of the company's sustainability activities.

Disclaimer

This document is issued by Mobius Investment Trust plc for information purposes only and does not constitute an offer or invitation to purchase shares in the Company and has not been prepared in connection with any such offer or invitation. Nothing in this document should be construed as investment advice or a recommendation to buy or sell shares. Before investing in the Company, or any other investment product, you should satisfy yourself as to its suitability and the risks involved, and you may wish to consult a financial adviser. Any return you receive depends on future market performance and is uncertain. Past performance cannot be relied on as a guide to future performance. The Company does not seek any protection from future market performance, so you could lose some or all your investment. Shares of the Company are bought and sold on the London Stock Exchange (LSE). The price you pay or receive, like other listed shares, is determined by supply and demand and may be at a discount or premium to the underlying net asset value of the Company. Usually, at any given time, the price you pay for a share will be higher than the price you could sell it for. For further information on the principal risks the Company is exposed to please refer to the Company's Investor Disclosure Document available at www. mobiusinvestmenttrust.com. The Company can borrow to purchase investments, this could potentially magnify any losses or gains made by the Company. Mobius Investment Trust plc has used all reasonable efforts to ensure the accuracy of the information contained in this document but makes no guarantee or representation as to the reliability, completeness or accuracy of such information. Mobius Investment Trust plc is a public limited company whose shares are premium listed on the LSE and is registered with HMRC as an investment trust. The Company has a Redemption Facility through which shareholders will be entitled to request the redemption of all or part of their holding of Ordinary Shares on a periodic basis. The first Redemption point for the Ordinary Shares will be 30 November 2022 and each subsequent Redemption point shall fall on 30 November every third year thereafter.